

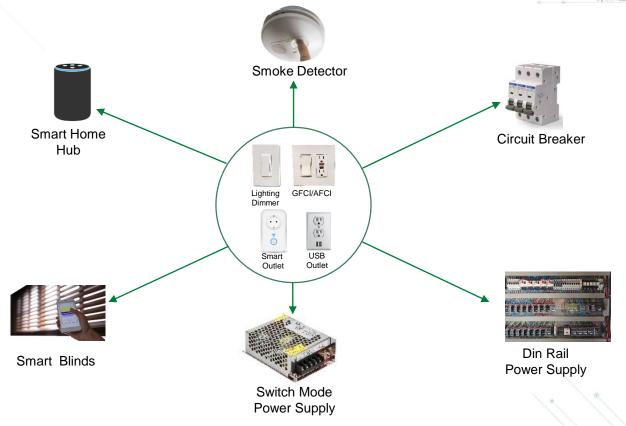
Expertise Applied | Answers Delivered

Electronic Dimmers & Smart, USB, and GFCI Outlets



Building Automation Solutions

Many systems share functionalities with GFCI/AFCI, USB, & IoT outlets, as well as electronic light dimmers





Electronic dimmers and smart (IoT) outlet market view

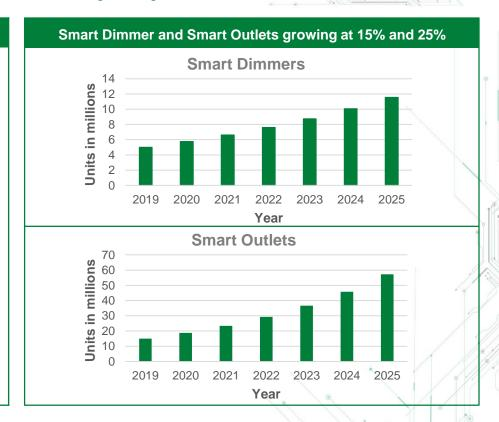
Market Trends

Light Dimmers:

- Growing at CAGR of 5% from 2019 to 2024;
 150M units/year to 200M units/year
- Smart dimmers growing at 15% from 2019 to 2024
- 5M units/year to 15M units/year
- Dimmers can reduce energy usage and increase bulb lifetime
- Some dimmers need upgrading and technology considerations to be compatible with LED luminaries

Smart Outlets:

- Growing at a CAGR of 25% from 2019 to 2024;
 9M units/year to 45M units/year
- Ability to provide power usage data
- Receptacle customized for geography
- Capability to integrate smart home functionality





GFCI/AFCI and USB outlets market overview

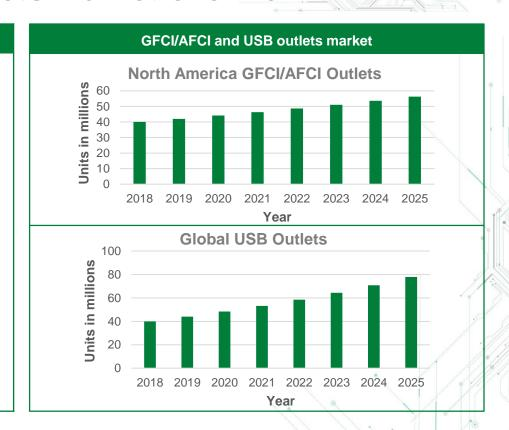
Market Trends

GFCI/AFCI Outlet:

- Mature market growing at a CAGR of 5%.
- GFCI/AFCI wall receptacles almost exclusively used in NA. 60M units/vear
- Other regions have residual current detector or RSD in breaker distribution panel
- Manufacturers evaluating combined GFCI and AFCI in one product

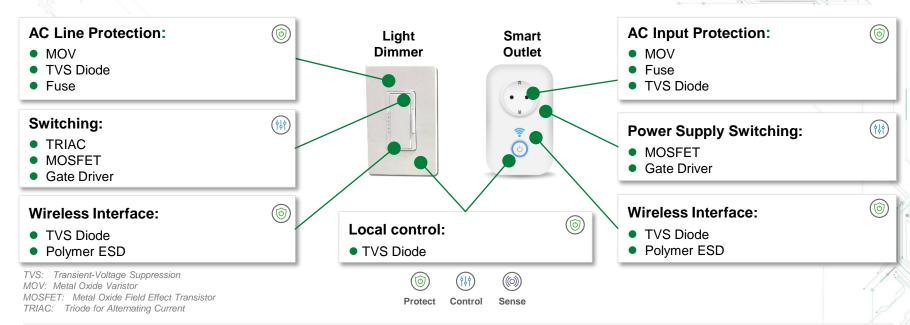
USB Outlet:

- Market growing at a CAGR of 10%
- Global market is approximately 40M units/year
- Highly fragmented market; tier-1 players hold 5 to 10% of market share
- USB-A and USB-C connection options available





Protection and control in light dimmers and smart outlets

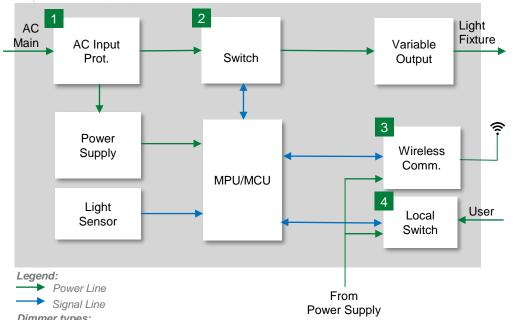


Functions:

- <u>Light dimmers</u>, instead of diverting energy from the light bulb into a resistor the modern light bulb circuit is switched off many times per second around the fluctuation of household alternating current for efficiency.
- <u>Smart outlets</u>, are power receptacles that plugs into or replaces traditional outlets and integrates into smart home/business network and allows you to control what is plugged into it from an app on your smartphone or with your voice through virtual assistance.



Electronic dimmer architecture



Dimmer types:

- Smart (IoT) dimmer that can be remotely controlled
- Intelligent dimmers that can control dimmer timing and range
- Basic dimmer with no intelligence such as adjustable dimming rates, delays, or indicators have minimum protection requirements

	Technology	Series
	Fuse	Nano, Pico
1	MOV	<u>UltraMOV</u>
	TVS Diode	<u>SMCJ</u>
	TRIAC	Q6008xH1LED
2	Gate Driver	<u>IX4340</u>
2	MOSFET	650V X2 Series
	MOV	TMOV
3	Diode Array	<u>SP3213</u>
3	Polymer ESD	PESD
4	Diode Array, Polymer ESD	<u>SP3213. PESD</u>

Notes:

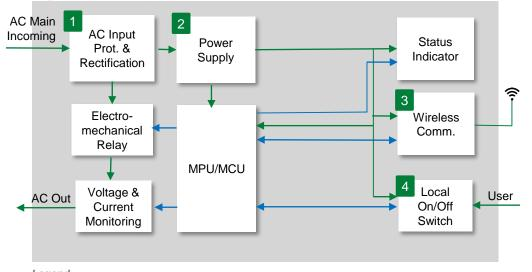
- Typically 250V or 300V for 120VAC applications and 650V for 230VAC applications.
- tMOV used with MOSFET and will be across switch
- MOV used with TRIAC

Benefits of Littelfuse components in electronic dimmers

	Technology	Function in Application	Series	Benefits	Features
	Fuse	Protects input power stage and downstream components from faults due to overcurrent	Nano, Pico	Reduces customer qualification time by complying with third party safety standards such as UL/IEC	Third party compliance UL/IEC, low internal resistance, shock safe, and vibration resistant
1	MOV	Protects power supply from line voltage surges and fulfils regulatory requirements	<u>UltraMOV</u>	Reduces customer qualification time by complying with third party safety standards such as UL/IEC	High peak surge current rating up to 10KA and high operating temperature range up to 125°C
	TVS diode	Protects sensitive electronic components from voltage transients	<u>SMCJ</u>	Improves system reliability by protecting downstream components from transients on power lines	1500W peak pulse capability and compatible with lead-free solder reflow temperature profile
	Triac	AC switching for dimming light	Q6008xH1LED	Allows for efficient energy conservation and compact design	UL recognized to UL 1557, provides full control of light output at extreme low end of load conditions
	Gate Driver	High-side and low-side gate driver for power MOSFETs	<u>IX4340</u>	Enables fast MOSFET switching	Capable of sourcing and sinking up to 5A
2	MOSFET	Turns power supply units on and off	650V X2 Series	Fast response time and lower heat signature	Low Rds (on) and dv/dt ruggedness
	MOV	Protects power supply from line voltage surges and fulfils regulatory requirements	TMOV	Reduces customer qualification time by complying with third party safety standards such as UL/IEC	Integrated thermal protection device and high peak surge current rating up to 10KA
	TVS diode array	Protects wireless chipsets from ESD induced by user	<u>SP3213</u>	Smaller form-factor and multi-line protection enables ease of design	Space efficient 0201 form-factor, third party compliance, and low capacitance
3	Polymer ESD	Protects wireless chipsets from ESD induced by user	<u>PESD</u>	Smaller form-factor and multi-line protection enables ease of design	Fast response (<1nS), low leakage current, and very low capacitance of 0.25pF per I/O
4	Diode Array, Polymer ESD	Protects IC from ESD induced by user	<u>SP3213, PESD</u>	Smaller form-factor and multi-line protection enables ease of design	Low capacitance of 1.0pF per I/O



Smart outlet architecture



Legend:

→ Power Line

Signal Line

	Technology	Series
	Fuse	Nano, Pico
1	MOV	<u>UltraMOV</u>
	TVS Diode	<u>SMCJ</u>
2	Schottky Rectifier	DST
,	TVS Array	<u>SP3213</u>
3	Polymer ESD	PESD
4	TVS Array, Polymer ESD	<u>SP3213. PESD</u>

Notes:

- Some smart outlets have USB power outlet. See Slide 13 for additional protection.
- Some designers choose to use large caps and transformers which reduces protection requirements






Benefits of Littelfuse components in smart (IoT) outlets

	Technology	Function in Application	Series	Benefits	Features
	Fuse	Protects input power stage and downstream components from faults due to overcurrent	Nano, Pico	Reduces customer qualification time by complying with third party safety standards such as UL/IEC	Third party compliance UL/IEC, low internal resistance, shock safe, and vibration resistant
1	MOV	Protects power unit from voltage surges such as lighting and transients	<u>UltraMOV</u>	Reduces customer qualification time by complying with third party safety standards such as UL/IEC	High peak surge current rating up to 10KA and high operating temperature range up to 125°C
	TVS diode	Protects sensitive electronic components from voltage transients	<u>SMCJ</u>	Improves system reliability by protecting downstream components from transients on power lines	1500W peak pulse capability and compatible with lead-free solder reflow temperature profile
2	Schottky Diode	Rectification and blocking in power supply units	DST	Enables the design of high efficiency power supplies	Ultra low forward voltage drop and high frequency operation
	TVS diode array	Protects wireless chipsets from ESD induced by user	<u>SP3213</u>	Smaller form-factor and multi-line protection enables ease of design	Space efficient 0201 form-factor, third party compliance, and low capacitance
3	Polymer ESD	Protects wireless chipsets from ESD induced by user	PESD	Smaller form-factor and multi-line protection enables ease of design	Fast response (<1nS), low leakage current, and very low capacitance of 0.25pF per I/O
4	Diode Array, Polymer ESD	Protects IC from ESD induced by user	<u>SP3213. PESD</u>	Smaller form-factor and multi-line protection enables ease of design	Low capacitance of 1.0pF per I/O



Protection and control in GFCI/AFCI and USB outlets

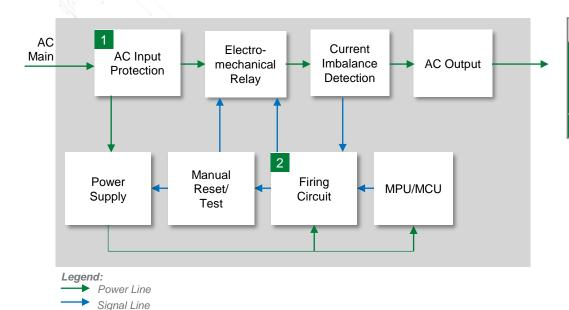


Functions:

- GFCI Outlet, ground fault circuit interrupter, is a circuit breaker which shuts off an internal circuit breaker when it senses an imbalance between outgoing and incoming circuit. The main purpose is to protect people from electrical shock. The U.S. National Electric Code defines when required.
- AFCI Outlet, arc fault circuit interrupter, is a circuit breaker that detects electrical arcs and protects against electrical fires. In the U.S. over 40,000 fires are attributed to home electric wiring which results in 350 deaths and 14,000 injuries on average each year according to U.S. Product Safety Commission.
- <u>USB Outlet</u> can combine receptacles with USB charging ports. The charging ports operate as switch mode power supplies.
- Conventional circuit breakers only respond to overloads and short circuits.



GFCI/AFCI outlet architecture



	Technology	Series
	Fuse	Nano, Pico
1	MOV	<u>UltraMOV</u>
	TVS Diode	SMCJ
2	SCR	SJxx08xSx/SJxx08xx





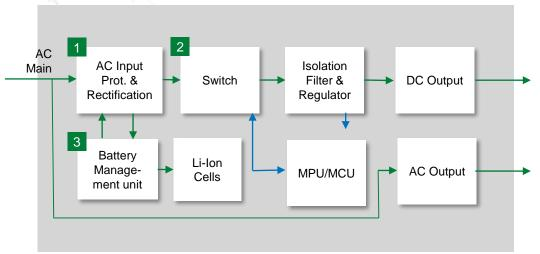


Benefits of Littelfuse products in GFCI/AFCI outlet

	Technology	Function in Application	Series	Benefits	Features
	Fuse	Protects input power stage and downstream components from faults due to overcurrent	Nano, Pico	Reduces customer qualification time by complying with third party safety standards such as UL/IEC	Third party compliance UL/IEC, low internal resistance, shock safe, and vibration resistant
1	MOV	Protects power unit from voltage surges such as lighting and transients	<u>UltraMOV</u>	Reduces customer qualification time by complying with third party safety standards such as UL/IEC	High peak surge current rating up to 10KA and high operating temperature range up to 125°C
	TVS diode	Protects sensitive electronic components from voltage transients	SMCJ	Improves system reliability by protecting downstream components from transients on power lines	1500W peak pulse capability and compatible with lead-free solder reflow temperature profile
2	SCR	Triggers electro-mechanical relay to disengage electrical contacts during fault	SJxx08xSx/SJxx08xx	Allows for efficient and compact design due to simple control circuit and quick turn on	Up to 600V capability and high surge capability up to 100A



USB outlet architecture



Legend: → Power Line Signal Line USB outlet operates as a switch mode power supply

	Technology	Series
	Fuse	Nano, Pico
1	MOV	<u>UltraMOV</u>
	TVS Diode	SMCJ
	Schottky Rectifier	MBR, DST
2	Gate Driver	<u>IX4340</u>
	MOSFET	650V X2 Series
3	NTC	<u>UPS16673</u>

Notes:

Some designers choose to use large caps and transformers which reduces protection requirements.



USB outlet



Potential Littelfuse products for USB outlets

	Technology	Function in Application	Series	Benefits	Features
	Fuse	Protects input power stage and downstream components from faults due to overcurrent	Nano, Pico	Reduces customer qualification time by complying with third party safety standards such as UL/IEC	Third party compliance UL/IEC, low internal resistance, shock safe, and vibration resistant
1	MOV	Protects power unit from voltage surges such as lighting and transients	<u>UltraMOV</u>	Reduces customer qualification time by complying with third party safety standards such as UL/IEC	High peak surge current rating up to 10KA and high operating temperature range up to 125°C
	TVS diode	Protects sensitive electronic components from voltage transients	SMCJ	Improves system reliability by protecting downstream components from transients on power lines	1500W peak pulse capability and compatible with lead-free solder reflow temperature profile
	Schottky Diode	Rectification and blocking in power supply units	MBR, DST	Enables the design of high efficiency power supplies	Ultra low forward voltage drop and high frequency operation
2	Gate Driver	High-side and low-side gate driver for power MOSFETs	<u>IX4340</u>	Enables fast MOSFET switching	Capable of sourcing and sinking up to 5A
	MOSFET	High switching speed in power supply units	650V X2 Series	Fast response time and lower heat signature	Low Rds (on), dv/dt ruggedness
3	NTC	Temperature sensing	<u>UPS16673</u>	Provides accurate temperature (component/ambient) for enabling safe device operation	Tight tolerance, ultra thin, and customizable



Industry Standards

	Lighting Dimmer	GFCI/AFCI	Smart Outlet	USB Receptacle
Safety	UL 1472IEC 63036	 UL 943 – GFCI IEC 61008 Series - RCD UL 1699 – AFCI IEC 62606 - AFDD 	• UL 231	• UL 498
ESD		Electrical Fast Tran	arges – IEC 61000-4-2 usient – IEC 61000-4-4 nity – IEC 61000-4-5	



Standards and compliances

Standard	Title	General Scope	Region
UL 1472	Solid State Dimming Control	Covers dimmers (non-touch) rated <600 vs touch rated <120 volts ac and electric s/ws minimum power rating of 300 watts incandescent or 300 volt-amp	North America
IEC 63036	Standard for Automatic Electric Controls for household	Specifies the electrical interface and test procedures for the control by mains voltage phase-cut dimming	Global
UL 943	Standard for Safety for GFCI	Class A, single and three-phase GFCI intended for personnel protection	North America
EC 61008	RCCB without integral overcurrent protection for household	Protection against safety hazard (RCCB rated <440V, 125A)	Global
JL 1699	Standard for Safety for Arc-Fault Circuit-Interrupters	Covers AFCIs maximum rating of 20A and are intended for use in 120-Vac, 60-HZ circuits; cord AFCIs are rated up to 30A	North America
EC 62606	General requirements for arc fault detection devices	Applies to arc fault detection devices (AFDD) for household and similar uses in AC circuits	Global
UL 231	Standard for Power Outlets	Cover power outlets, with or without integral mounting posts or pedestals	
JL 498	Standard for Attachment Plugs and Receptacles	Covers attachment plugs, receptacles, cord connectors, inlets, current taps provided with wiring terminals for flexible cord, and flatiron and appliance plugs	
UL 1310	Standard for Class II Power Units	Safety requirements covering indoor and outdoor use Class II power supplies and battery chargers	North America
JL 916	Standard for Energy Management Equipment	Covers energy management equipment and associated sensing devices rated 600V	North America
EC 61000-4-2	Testing – Electrostatic Discharge (ESD)	Checks capability of the equipment to survive repetitive electrical fast transients and bursts	Global
EC 61000-4-4	Electrical fast transient/burst immunity test	Evaluating the immunity of equipment when subjected to electrical fast transient/bursts on supply, signal, control, and earth ports	
EC 61000-4-5	Fast Transient Surge Test	Evaluate the immunity of equipment when subjected to surges	



Additional information can be found on Littelfuse.com

Fuseology Selection Guide:

https://www.littelfuse.com/~/media/electronics/product_catalogs/littelfuse_fuseology_selection_guide.pdf.pdf

Circuit Protection Solutions:

https://www.littelfuse.com/~/media/electronics/product_catalogs/littelfuse_product_selection_guide.pdf.pdf

Electrostatic Discharge (ESD) Suppression Design Guide:

https://www.littelfuse.com/~/media/electronics/design_guides/esd/littelfuse_esd_suppression_design_guide.pdf.pdf

Electronic Discharge (ESD) Protection Design Guide:

https://www.littelfuse.com/~/media/electronics/design_guides/esd/littelfuse_esd_protection_design_guide.pdf.pdf

General

www.Littelfuse.com



Why choose Littelfuse

- Global leader with broad product portfolio covering every aspect of protection, sensing, and control
- Application expertise combined with product designed guidelines to help you determine best component for your application
- Testing capabilities and assistance to support confirmation of product selection
- Standards compliance expertise including product compliance to many standards and approval support
- High-volume manufacturing, committed to the highest quality standards
- Global company with local support

We are committed to supporting your success







Littelfuse.com